# Preliminary Safety and Efficacy of TH-302, an Investigational Hypoxia-Targeted Drug, and Dexamethasone in Patients with Relapsed/Refractory Multiple Myeloma

Jacob P Laubach MD<sup>1,2</sup>, Noopur Raje MD<sup>3</sup>, Philippe Armand MD PhD<sup>1,2</sup>, Robert L Schlossman MD<sup>1,2</sup>, Jacalyn Rosenblatt MD<sup>2,4</sup>, Jeffrey V Matous MD<sup>2,5</sup>, Jacquelyn Hedlund MD<sup>2,6</sup>, Michael Martin MD<sup>2,7</sup>, Craig Reynolds MD<sup>2,8</sup>, Kenneth H Shain MD<sup>9</sup>, Ira Zackon MD<sup>2,10</sup>, Laura Stampleman MD<sup>2,11</sup>, Erica N Boswell BS<sup>1,2</sup>, Stacey Chuma BSN<sup>1,2</sup>, Rebecca Liguori<sup>1,2</sup>, Damian R Handisides<sup>1,2</sup>, Stew Kroll<sup>1,2</sup>, Kenneth C Anderson MD<sup>1,2</sup>, Irene M Ghobrial MD<sup>1,2</sup>

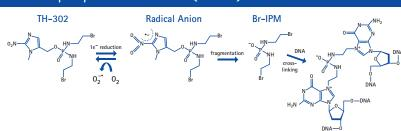
¹Jerome Lipper Multiple Myeloma Center, Department of Medical Oncology, Dana-Farber Cancer Institute, Harvard Medical School, Boston, MA; ¹Beth Israel Deaconess, Boston, MA; ¹Bood Cancer Institute, Denver, CO; ʿMaine Center For Cancer Medicine, Scarborough, ME; ¹The West Clinic, Memphis, TN; ocala Oncology Center, Ocala, FL; oncome of the second of t

## 2014 ASCO Annual Meeting, Abstract Number: 8534

## Introduction

- While alkylators, IMiDs and proteasome inhibitors are current standard treatment for patients with multiple myeloma (MM), the presence of hypoxia in the diseased bone marrow (Colla et al., *Leukemia* 2010; Ghobrial et al., *Blood* 2012) presents a new therapeutic target for MM.
- TH-302 is an investigational 2-nitroimidazole prodrug of the DNA alkylator bromo-isophosphoramide (Br-IPM) designed to be selectively activated under hypoxic conditions (Figure 1).
- TH-302 exhibited activity in preclinical MM models in vitro and in vivo (Hu et al, Blood 2010; Chesi et al., Blood 2012), and in vitro synergism was seen when TH-302 was combined with the proteasome inhibitor bortezomib (Hu et al., Mol Cancer Ther 2013).
- A Phase 1/2 study (NCT01522872) is investigating TH-302 and dexamethasone with
  or without bortezomib in subjects with relapsed/refractory MM. Current results of the
  Phase 1 dose escalation and ongoing Phase 2 dose expansion at MTD component with
  TH-302 and dexamethasone are presented.

## Figure 1. TH-302 is a Nitroimidazole Prodrug of the Cytotoxin, Bromo-Isophosphoramide Mustard (Br-IPM)



Under normal oxygen conditions or normoxia, TH-302 is essentially inactive. In the presence of certain reductases and with hypoxic conditions, the nitroimidazole is reduced and Br-IPM is released to alkylate DNA, inducing intrastrand and interstrand crosslinks.

### Study Objectives

#### Primary

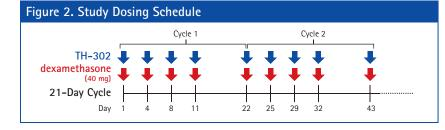
- To evaluate the safety and tolerability of TH-302 and dexamethasone.
- To identify the dose-limiting toxicities (DLTs) and determine the maximum tolerated dose (MTD) of TH-302 and dexamethasone.

#### Secondary

• To assess the preliminary efficacy of TH-302 and dexamethasone.

## Patients and Methods

- Eligible patients were diagnosed with relapsed/refractory MM, had ECOG performance status of 0-2 and acceptable hepatic, renal and hematologic function.
- Patients had received at least 2 prior therapies.
- A standard 3+3 dose escalation design was used with 40% dose increments of TH-302 starting at a 240 mg/m². TH-302 was administered IV with a fixed oral 40 mg dose of dexamethasone on days 1, 4, 8, and 11 of a 21-day cycle (Figure 2).
- If 1 or more patients of the first 9 patients treated at the MTD achieved partial response or better, enrollment was to be expanded to an additional 15 patients at the MTD.
- At the MTD, a Simon two-stage minimax design will be implemented to pursue a regimen with ≥25% response rate or discontinue if ≤5% (90% power, 10% alpha).



## Results

A total of 30 patients with relapsed/refractory MM have been enrolled in the study as of May 19, 2014. For this poster, safety and efficacy analyses are presented from 24 patients who initiated therapy prior to March 1, 2014, with presented analyses reflecting data in the clinical database as of May 19, 2014: 18 male and 6 female with a median age of 62.5 years (range: 53-86). Patients had received a median of 6.5 prior therapies (range: 3-13). Four of the twenty-four (4/24) patients had treatment ongoing as of the data cutoff on May 19, 2014.

Table 1: Demographics					
	240 mg/m <sup>2</sup> (N = 5)	340 mg/m <sup>2</sup> (N = 17)	480 mg/m <sup>2</sup> (N = 2)	Total (N = 24)	
Male/Female	3/2	14/3	1/1	18/6	
Age					
Median	61	65	60	62.5	
Range	53 – 78	53 – 86	57 – 63	53 – 86	
ECOG Status					
0	1 (20%)	6 (35%)	1 (50%)	8 (33%)	
1	3 (60%)	9 (53%)	1 (50%)	13 (54%)	
2	1 (20%)	2 (12%)		3 (13%)	

Table 2: Cancer History and Prior Cancer Therapy					
		TH-302 Dose			
	240 mg/m <sup>2</sup> (N = 5)	340 mg/m <sup>2</sup> (N = 17)	480 mg/m <sup>2</sup> (N = 2)	Total (N = 24)	
ISS Stage prior to Anti-M	yeloma Treatmei	nt			
1	1 (20%)	6 (35%)	1 (50%)	8 (33%)	
II	1 (20%)	3 (18%)		4 (17%)	
III	1 (20%)	4 (24%)	1 (50%)	6 (25%)	
Unknown/Not Reported	2 (40%)	4 (24%)		6 (25%)	
Time from diagnosis (mos)					
Median	67.5	54.6	47.9	54.6	
Range	15.4 – 152.6	15.6 – 120.9	16.9 – 78.9	15.4 – 120.9	
Prior Systemic Therapy					
Median	8	6	6.5	6.5	
Range	5 – 9	3 – 13	3 – 10	3 – 13	
Prior Bortezomib (Bort)	5 (100%)	17 (100%)	2 (100%)	24 (100%)	
Prior Carfilzomib (CFZ)	0	9 (53%)	0	9 (38%)	
Prior Bort and CFZ	0	9 (53%)	0	9 (38%)	
Prior Lenalidomide (Len) or Thalidomide (Thal)	5 (100%)	17 (100%)	2 (100%)	24 (100%)	
Prior Pomalidomide (Pom)	1 (20%)	6 (35%)	0	7 (29%)	
Prior Len/Thal and Pom	1 (20%)	6 (35%)	0	7 (29%)	
Prior Alkylator	5 (100%)	15 (88%)	2 (100%)	22 (92%)	
Prior Radiotherapy	3 (60%)	7 (41%)	1 (50%)	11 (46%)	
Prior Transplant	3 (60%)	11 (65%)	0	14 (58%)	

## **Dose Limiting Toxicity (DLT) and Maximum Tolerated Dose (MTD)**• No DLTs were reported during Cycle 1 at TH-302 doses of 240 mg/m² or 340 mg/m².

- Two DLTs of Grade 3 stomatitis were reported during Cycle 1 in the two patients treated at 480 mg/m².
- The MTD was established at 340 mg/m<sup>2</sup>

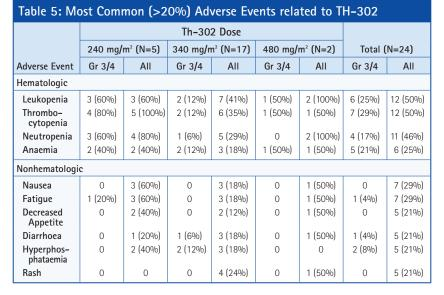
Table 3: Exposure				
	TH-302 Dose			
	240 mg/m <sup>2</sup> (N = 5)	340 mg/m <sup>2</sup> (N = 17)	480 mg/m <sup>2</sup> (N = 2)	Total (N = 24)
Total Cycles				
Median Range	8 2 - 19	3 1 – 12+	4.5 4 - 5	4 1 – 19
Months of Exposure				
Median Range	5.2 1.0 – 14.2	1.9 0.3 – 10.6+	3.4 3.2 - 3.5	2.7 0.3 - 14.2

### **Adverse Events**

- Grade 3/4 adverse events regardless of relationship to study drug occurring in more than two patients are provided in Table 4.
- Most common (>20%) adverse events related to study drug (all grades) are provided in Table 5.
- Seven serious adverse events related to TH-302 occurred in 5 patients: pneumonia (n=2), abdominal pain (n=1), cellulitis (n=1), proctalgia (n=1), pseudomonas sepsis (n=1), pyrexia (n=1).
- There were no deaths related to study drug.

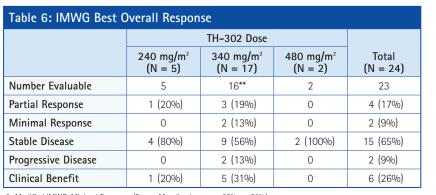
## Table 4: Most Common Grade 3/4 Adverse Events Regardless of Relationship to Study Drug (occurring in 2 or more patients)

	Th-302 Dose				
Adverse Event	240 mg/m <sup>2</sup>	340 mg/m <sup>2</sup>	480 mg/m <sup>2</sup>	Total	
	(N = 5)	(N = 17)	(N = 2)	(N = 24)	
Hematologic					
Thrombocytopenia	4 (80%)	2 (12%)	1 (50%)	7 (29%)	
Anaemia	2 (40%)	3 (18%)	1 (50%)	6 (25%)	
Leukopenia	3 (60%)	2 (12%)	1 (50%)	6 (25%)	
Neutropenia	3 (60%)	1 (6%)	0	4 (17%)	
Nonhematologic					
Pneumonia	1 (20%)	1 (6%)	0	2 (8%)	
Hyperphosphataemia	0	2 (12%)	0	2 (8%)	
Stomatitis	0	0	2 (100%)	2 (8%)	

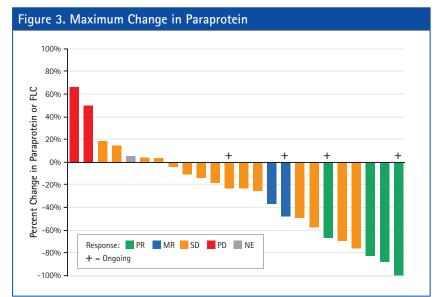


## **Efficacy and Maximum Change in Paraprotein**

Best responses are summarized in Table 6, and maximum changes in paraprotein are provided in Figure 3. IMWG partial responses were observed in 4 of 23 (17%, 95% CI: 5% – 38%) evaluable subjects with a clinical benefit rate (PR+MR) of 26% (95% CI: 10% – 48%). The clinical benefit rate at MTD dose 340 mg/m $^2$  was 31%.



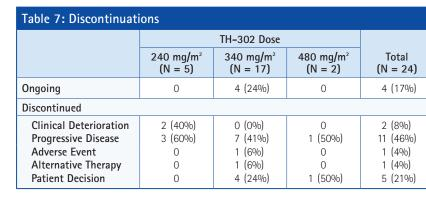
Modified IMWG, Minimal Response (Serum M-spike decrease ≥25% – <50%).</li>
 Excludes one patient who discontinued from study prior to completing Cycle 1.

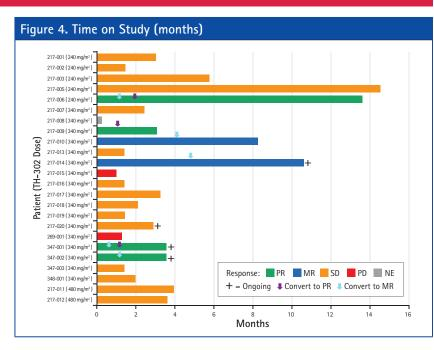


PR: partial response; MR: minimal response; SD: stable disease; PD: progressive disease; NE: not evaluable

#### Treatment Discontinuation

The primary reason for discontinuing treatment is summarized in Table 6. Nine patients (38%) discontinued with progressive disease. One patient discontinued with an adverse event of fatigue and reduced appetite.





#### Conclusions

- TH-302 can be administered intravenously biweekly at 340 mg/m² in combination with dexamethasone administered orally at 40 mg on same day to patients with multiple myeloma.
- The most common (>20%) grade 3/4 TH-302 related adverse events were leukopenia, thrombocytopenia and anemia and the dose limiting toxicity at higher doses is oral mucositis.
- IMWG partial responses were observed in 4 of 23 (17%) evaluable patients with a clinical benefit rate (PR+MR) of 26% (95% CI: 10% 48%) in patients with extensive prior treatment including a regimen with bortezomib and another regimen with thalidomide or lenalidomide.
- Objective responses have been observed in patients who failed multiple IMiDs (including pomalidomide) or multiple proteasome inhibitors (including carfilzomib).
- All 15 planned patients have initiated therapy in the TH-302 plus dexamethasone MTD expansion cohort.
- A TH-302 plus dexamethasone and bortezomib dose escalation and expansion arm will be initiated upon completion of the TH-302 plus dexamethasone MTD expansion cohort.

#### References

- Colla et al. Low bone marrow oxygen tension and hypoxia-inducible factor-1α overexpression characterize
  patients with multiple myeloma: role on the transcriptional and proangiogenic profiles of CD138(+) cells.

  Leukemia. 2010 Nov;24(11):1967-70.
- Ghobrial I et al. "Myeloma as a model for the process of metastasis: implications for therapy." Blood. 2012 Jul 5;120(1):20-30
- Chesi et al. Drug response in a genetically engineered mouse model of multiple myeloma is predictive of clinical efficacy. Blood. 2012 Jul 12;120(2):376-85.
- 4. Hu J, et al. "Hypoxia activated prodrug TH-302 for the treatment of multiple myeloma."
- Blood. 2010 Sep 2;116(9):1524-7
  Hu et al. Synergistic induction of apoptosis in multiple myeloma cells by bortezomib and hypoxia-activated prodrug TH-302, in vivo and in vitro. Mol Cancer Ther. 2013 Sep;12(9):1763-73

#### Acknowledgements

The trial is sponsored by Threshold Pharmaceuticals, Inc., South San Francisco, CA, USA and funded by Threshold and Merck KGaA, Darmstadt, Germany. The authors would like to thank patients, investigators, co-investigators and the study teams at each of the participating centers.

#### Disclosures

DH and SK: Employees of Threshold Pharmaceuticals. All other authors have no potential conflicts of interest to disclose. TH-302 is currently under clinical investigation and has not been approved by any regulatory authority.

### Status

May 2014



can to download poster: